Raising Heritage Breed Turkeys: The Ultimate Guide for Beginners

Raising heritage breed turkeys can be a rewarding and sustainable way to provide your family with nutritious and delicious meat. Heritage turkeys are known for their superior flavor, hardiness, and resistance to disease. In this guide, we will cover everything you need to know about raising heritage turkeys, from choosing the right breeds to providing proper care and feeding.



Heritage Turkeys: Raising Heritage Breed Turkeys Must have guide facts and information Pets, caring, feeding, farming, buying, recipe, breeding, bourbon red turkeys.... heritage turkey hatchery. by Karen M. Burns

↑ ↑ ↑ ↑ 4 out of 5

Language : English

File size : 1206 KB

Text-to-Speech : Enabled

Screen Reader : Supported

Enhanced typesetting: Enabled

Print length : 106 pages

Lending : Enabled



Benefits of Raising Heritage Turkeys

 Superior flavor: Heritage turkeys have a richer, more flavorful meat than commercial turkeys.

- Hardiness: Heritage turkeys are more resistant to disease and parasites than commercial turkeys.
- Sustainability: Raising heritage turkeys helps to preserve these valuable breeds for future generations.
- Self-sufficiency: Raising your own turkeys gives you control over the quality and safety of your food.

Choosing the Right Breeds

There are many different breeds of heritage turkeys, each with its own unique characteristics. Some of the most popular breeds include:

- Bourbon Red: A large, broad-breasted turkey with a reddish-brown plumage.
- **Bronze:** A medium-sized turkey with iridescent bronze feathers.
- White Holland: A large, white turkey with a docile temperament.
- Black Spanish: A small, black turkey with a distinctive blue-black plumage.
- Narragansett: A medium-sized turkey with a mottled gray and black plumage.

When choosing a breed, consider the following factors:

- Size: How many turkeys do you want to raise?
- Purpose: Are you raising turkeys for meat, eggs, or both?
- Climate: Some breeds are better suited to certain climates than others.

 Availability: Make sure you can find the breed you want to raise in your area.

Housing

Turkeys need a spacious and well-ventilated coop. The coop should be at least 10 square feet per turkey. It should have a roosting area, nesting boxes, and a litter area.

Turkeys also need access to a pasture or yard where they can forage. The pasture should be at least 1 acre per 10 turkeys.

Feeding

Turkeys are omnivores, and their diet should consist of a variety of foods, including:

- Commercial turkey feed: This is a good source of protein and other essential nutrients.
- **Forage:** Turkeys love to forage for insects, grass, and weeds.
- Scratch grains: These grains, such as corn and wheat, are a good source of carbohydrates.
- Fruits and vegetables: Turkeys enjoy eating apples, carrots, and other fruits and vegetables.

Turkeys should be fed twice a day, once in the morning and once in the evening.

Care

Turkeys are relatively low-maintenance animals. However, they do require some basic care, including:

- Daily health checks: Check your turkeys for signs of illness or injury.
- Regular cleaning: Clean the coop and pasture regularly to prevent disease.
- Vaccination: Turkeys should be vaccinated against common diseases, such as Marek's disease and blackhead.
- Predator protection: Turkeys are prey animals, so it is important to protect them from predators, such as coyotes and foxes.

Challenges

There are some challenges associated with raising heritage breed turkeys, including:


- Predators: Turkeys are prey animals, so it is important to protect them from predators, such as coyotes and foxes.
- Disease: Turkeys can be susceptible to a variety of diseases, such as
 Marek's disease and blackhead.
- Cost: Heritage breed turkeys can be more expensive to raise than commercial turkeys.
- Space: Turkeys need a lot of space to roam, so it is important to have a large pasture or yard.

Getting Started

If you are interested in raising heritage breed turkeys, there are a few things you need to do to get started:

- Research: Learn as much as you can about raising heritage breed turkeys.
- Choose a breed: Select a breed that is right for your needs and climate.
- Build a coop: Construct a spacious and well-ventilated coop for your turkeys.
- Purchase turkeys: Order or purchase heritage breed turkeys from a reputable breeder.
- Start feeding: Feed your turkeys a healthy diet of commercial feed, forage, scratch grains, and fruits and vegetables.
- Provide care: Provide your turkeys with regular health checks, cleaning, vaccination, and predator protection.

Raising heritage breed turkeys can be a rewarding and sustainable way to provide your family with nutritious and delicious meat. By following the tips in this guide, you can successfully raise a flock of healthy and happy heritage turkeys.




Heritage Turkeys: Raising Heritage Breed Turkeys Must have guide facts and information Pets, caring, feeding, farming, buying, recipe, breeding, bourbon red turkeys.... heritage turkey hatchery. by Karen M. Burns

★ ★ ★ ★ ★ 4 out of 5
Language : English
File size : 1206 KB


Text-to-Speech : Enabled
Screen Reader : Supported
Enhanced typesetting : Enabled
Print length : 106 pages
Lending : Enabled





Confronting Empire: Eqbal Ahmad's Vision for Liberation, Decolonization, and Global Justice

Eqbal Ahmad (1933-1999) was a renowned Pakistani intellectual, activist, and scholar whose writings and activism continue to...



How Do Cities Work? Let's Read and Find Out!

Cities are complex and fascinating places. They're home to millions of people and are constantly changing and evolving. But how do cities actually...